

Mob/Whatsapp: +86 13410541523 Email : <u>ruby@shumatt.com</u> © 2022 Shenzhen Shumatt Technology Co., Ltd

F00ZC01361 Injector Valve Assembly Technical File

1. F00ZC01361 Injector Valve Assembly's Introduction2 1.1.F00ZC01361 Injector Valve Assembly's Basic Information2 1.6.F00ZC01361 Injector Valve Assembly's Packing List 1.8.F00ZC01361 Injector Valve Assembly's Manufacturer6 2.F00ZC01361 Injector Valve Assembly Technical Support 2.2.F00ZC01361 Injector Valve Assembly Replacement Conditions......7 3.F00ZC01361 Valve Assembly's Purchase and Delivery. 3.1.F00ZC01361 Valve Assembly Purchase Payment Terms8 3.4.F00ZC01361 Valve Assembly's Shipping Ways......8 3.5.F00ZC01361 Valve Assembly's Lead Time 4.F00ZC01361 Valve Assembly's Storage Standard10 5.2. Sales-men's Contact Information11

F00ZC01361 Injector Valve Assembly Technical File

States -

ALTERN'S

1. F00ZC01361 Injector Valve Assembly's Introduction

SHADATI

1.1.F00ZC01361 Injector Valve Assembly's Basic Information

Title	China made br	rand new fuel injector valve as	sembly F	00ZC0136	51	5
SKU1 ²⁰	Mar Street Street St	G1S8F00ZC01361	Str 20	St. 200	St. m.	$\sim 10^{10}$
SKU2		G1L1F00ZC01361				

1.2.F00ZC01361 Injector Valve Assembly's Application Information for Injectors (1) F00ZC01361 Injector Valve Assembly's Car Model Matching Information

Injector Part Number	Car Model	OE Number	OE Number	OE Number	
SHADON' SHADON	THERE IS A DESCRIPTION	LI SHEREN SHERE	LL SHIMML SHIM		
SPANDALL SPANDAL	SHADHT SHADH	T SPRENTT SPRENT	TT SPLIMIT SPLIM	ari seconti secont	SHADAL SHODAL SH
	SHADDET SHADE				
SHARPER SHARPE	SHADON'S SHADO		STRATIST'S STRATES		
SPARINT' SPARINT	SHERRY SHERRY	STRUMPT'S STRUM	SPLINET' SPLIN	AL SALENT SALENT	SHADALI SHODALI SH
SPARSAL SPARSAL	SPLEENT SPLEEN	SHUDDALL SHUDD	SPARALL SPARA	NT SAUDAT SAUDAT	STRANT STRANT STR
SPARATT SPARAT	SPRONT SPRONT	T STRUMMENT STRUM	IT SHARPY SHARP	ITT SPUDATT SPUDAT	SHADATT SHADATT SHE
			IT SHADATT SHAD		
Strant, Strant,	SHART SHART	SPREAMET SPREAM	N SILIDIN SILIDI	Strant Shant	SHADAL SHADAL SH
SHARPER SHARPER	SPLEIDER SPLEIDE	C. 21/2 Martin 21/2 Martin	IN SUBJECT SUBJECT	ST' SPATIST' SPATIST	SHADALL SHADALL SH
and and		1 . M ¹¹ . M	17 . Mar . 18	19. Martin . Mar	

Mob/Whatsapp: +86 13410541523 Email: ruby@shumatt.com © 2022 Shenzhen Shumatt Technology Co., Ltd

SHUMATT

Shenzhen Shumatt Technology Co., Ltd

 $\phi^{(0)}$

(2) F00ZC01361 Injector Valve Assembly's Application for Injectors' Part Number

njector Series	Injector Par Number	t System Pressure	Re-manufactured Part Number	System Pressure	Universal Number	System Pressure	Universal Number	System Pressure	Universal Number
	e. 117	Transfer o	1714 Trans.		n	and a set	. 11 ²⁴¹¹ . 11 ²	1	/
	51 ^{0,000}	Store St		aller state	sh ^{all} sh		all	<i>\$</i> ?	
	SPAULON		DALL DEPUTL DEPUTL	SPATIAL SPATIA	T SPADALL SI	STORES SPACE	Strant State	ar Alfr	
	Stand	II SHUDDII SH	ADALI SHERALL SHERALL	SPRINT SPRINT	TT SHUDDET SH	UDALI SAUDALI	SPLEAT SPLEAT	51 ⁹¹	
	SPUTT	T SPARAT SP	anti stanti stanti	Structure Structure	T SPUDAT SI	Stream Stream	SPLEEPIT SPLEEP	57 51 ⁸¹	
	State	C. S. M. M. S. M.	SEALE STREET, STREET,	REPORT SPECIF	IT SHARANT ST	STALL SPECIAL	SHERN'T SHERT	51 ⁸¹	
	STATES	C. M. D. C. M.	ADAL DIFERRET DEPENDENCE	Structure Structure	IT STRATTST	STATE STATES	SHADALL SHADE	51 51 ³	
	SPACE	CI STRADORT STR	ADALL DARANT DARANT.	REPORT SPRING	IT STRUCTURE ST	STRUCT STRUCTURE	STRANDET STRATT	51 ⁵	
	SPATTON	LI SHADDALI SH	SPATT SPEEDATT SPEEDATT	Statistic Statist	IT SPALINT SP	STRUCT STRUCTURE	SPREADER'S SPREADE	21 21	
	SANTA	LI PATION PA	SPATT SPASSALL SPASSALL	RADIETT SPACE	LI SHOWLY SH	100911 SHADONI	Statisti Statis	51 ⁵	
	3 ^{8,000}	LI SHORE SH	SPATT SPERATT SPERATT	SPERSON SPECIES	IT SHUMPITS	UDDIT SHUDDIT	SPACEMENT SPACE	51 51 ⁹	
	31400	2. 230.00 T	ANT SHERN' SHERN'	Stanson Stanson	IT SPUDATT SH	UDATT SHUDATT	SPLEINT SPLEIT	57 31 ⁸¹	

 Mob/Whatsapp: +86 13410541523
 Tel: +8675523215133

 Email : ruby@shumatt.com
 Website : www.shumatt.com

 © 2022 Shenzhen Shumatt Technology Co., Ltd
 3 / 13

Shenzhen Shumatt Technology Co., Ltd SHUMATT

(3) F00ZC01361 Injector Assembly Part Number Common Writing

F00ZC01361, F00ZC01361, F00Z C01 361, F00ZC01 361, FOOZCO1 361, F 00Z CO1361, F 00Z CO1361, F 00ZCO1361, F 00ZCO1361, F00Z CO1361, FOOZ C01361

1.3.F00ZC01361 Injector Valve Assembly's Specifications and Dimensions Parameters

Valve Assembly Size: 13 cm*2 cm *2 cm

Valve Assembly Box Size: 14 cm *3 cm *3 cm

Valve Assembly Packing Size: 31 cm *12 cm

Valve Assembly Net Weight: 0.03kg

Valve Assembly Gross Weight: 0.03kg

Valve Assembly Quality: China Made Brand New Injector Valve Assembly Valve Assembly MOQ: 4 PCS

1.4.F00ZC01361 Injector Valve Assembly's Quality Control

(1) Valve Assembly Testing

All parts of the injector valve assembly are subjected to precision testing, high temperature testing, low temperature testing, withstand pressure testing, leakage testing, durability testing, and various working conditions testing.

di.

(2) Injector Valve Assembly Inspection


55 The factory inspection of the injector valve assembly is undergone full inspection, random inspection, and batch inspection three inspections. Different brands of test benches are used to test the same injector valve assembly for a total of no less than three times for factory inspection, and the fuel injector installation testing environment are progressed in dust-free workshop. stër

(3) Injector Valve Assembly Installation

When matching the valve cap and valve steam, Shumatt strictly complies with the standard of valve cap and valve stem clearance technical indicators to ensure that each valve assembly meets the factory standards and use standards.

1.5.F00ZC01361 Injector Valve Assembly's Customized Service

(1) Valve Assembly's Customized Service: Meet the customized needs of OEM manufacturers for shell lettering, logo engraving, injector internal packaging, injector external packaging and labels customized, etc.



Mob/Whatsapp: +86 13410541523 Email : ruby@shumatt.com © 2022 Shenzhen Shumatt Technology Co., Ltd

Tel: +8675523215133 Website : www.shumatt.com

Shenzhen Shumatt Technology Co., Ltd HUMATT

8. ⁶⁾	HEDR. X	Hex Act	sr" si	1000 T	SHUMATT F00VC01378 Common rail valve Application: 0445110354 0445110424 F200006828C01376	37 ^{2,008}	TT SHATHITT SHATHITT SHATHITT SHAT
S16			100	and a	State Party Barry Medica China and Antonio antonio and	3htte	L SHERT SHERT SHERT SK
	Valve Asser	mbly Bag		Valve A	ssembly Label 7	cm*5cm	/

(2) Valve Assembly's Customized Service Requirements:

Customized valve assembly box are no less than 100 pieces.

Customized valve assembly groove no less than 100 pieces.

The purchased of customized valve assembly are no less than 1000 pieces.

The purchased of customized valve cap engraving contents are no less than 1000 pieces.

The purchased of customized valve colors are no less than between 1000 -10000 pieces. Customized products involve the need of specify logo, the OEM manufacturer needs to provide trademark authorization and the sample of logo image file.

A Once the customized injector valve assembly is sold, it can not be returned or exchanged if there is no quality problems.

1.6.F00ZC01361 Injector Valve Assembly's Packing List

	Assembly's spare parts list	and the and the second second	the astron and the second of the
Serial Serial Number	an an an a 1	2 ST ST	3 3
ार्भ्य ^{कार्ण} जार्भ Image	ar and a shumat	Sthurs	
antar an	1975 - 1975 - 1975 - 1975 - 1975 - 1975 - 1975 - 1975 - 1975 - 1975 - 1975 - 1975 - 1975 - 1975 - 1975 - 1975 -	all ar ar all	
Name	Injector Valve Assembly	Valve Assembly Anti-rust Paper	Valve Assembly Box (Square is optional)
Description	Valve Assembly Part Number F00ZC01361	Prevent the valve assembly from rusting	Protect the valve assembly from being damaged by colliding
Serial Serial Number	377 S <u>4</u> 377 S	5 ST	977 977 977 97
SAUDATT SAU Image SAUDATT SAU			ALL SALEALL SALEAL SALEALL SA
Name	Valve Assembly Box (Cylindrical is optional)	VCI Anti-rust Bag	
Description	Protect the valve assembly from being damaged by colliding	Prevent the valve assembly from rusting	

A Minors are prohibited from using the injector valve assembly, valve assembly anti-rust paper, valve assembly box, and VCI anti-rust bag to avoid personal injury.

A The valve assembly box is recyclable and can be reused.

A VCI anti-rust bag is non-degradable material, please dispose of it properly after use

1.7.F00ZC01361 Injector Valve Assembly's Warranty Instructions

(1) . Valve Assembly Warranty Conditions and Instructions

It is necessary to provide pictures, videos, or test reports detected by the injector valve assembly

Shenzhen Shumatt Technology Co., Ltd

inspection equipment when the valve assembly is abnormal during use as evidence to feed back to the salesman.

Abnormal conditions are properly explained such as: 1.Smoke, 2. Engine shake, 3. Difficulty starting the engine, 4. Engine noise, 5. oil leakage etc.

100 d. 150 (2) . Valve Assembly Warranty Coverage

120

210200 SPURE Within 15 days after customer receives the F00ZC01361 injector valve assembly, if there is a performance failure and the product has no appearance damage, customer can choose to replace it or repair ity and share sh

If the F00ZC01361 injector valve assembly has performance problems during the warranty period (3 months), and it is confirmed that it is product's problems after testing, you can contact our salesmen to replace the same model or a reworked product with the same performance for free;

If the injector house has obvious scratches, it can only be repaired and it will be returned as it is if the and the second second product is confirmed to be fault-free.

(3) . Injector Valve Assembly Out of Warranty Coverage

The warranty period has expired.

ANTONIC 1.100 T NEEL SPACE Injector valve assembly failure caused by high temperature, high pressure, humidity, rain and snow, saline-alkali land, earthquake, and used in abnormal environment.

Injector valve assembly damage caused by man-made reasons (throwing, strong magnetic field magnetization, set fire).

Injector valve assembly failure or injector damage caused by non-injector design, technology, manufacturing, quality and other issues.

Injector valve assembly failure due to system pressure exceeding system approved pressure.

Injector valve assembly failure caused by system voltage exceeding approved voltage.

Injector valve assembly failure caused by impurities (water, lead, aluminum powder, iron powder, sulfide) in the system fuel exceeding the standard requirements.

Injector valve assembly failure caused by not installing according to the tightening torque specified in the vehicle engine maintenance manual (the tightening torque is too large or too small).

Injector valve assembly failure caused by not following the installation angle specified in the injector maintenance manual. at at

Injector valve assembly failure caused by not following the cleaning requirements specified in the injector maintenance maintenance manual.

Injector valve assembly failure caused by failure to replace consumable parts as specified in the injector maintenance manual.

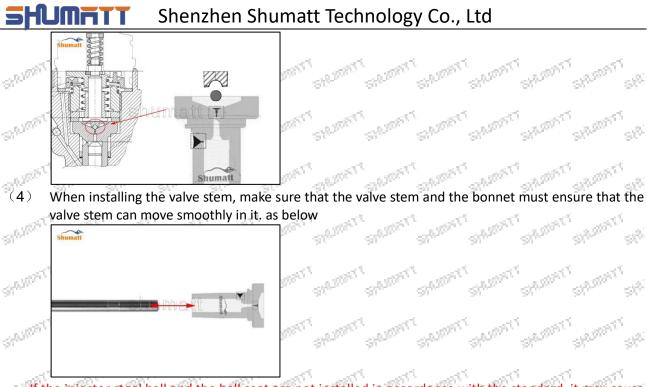
1.8.F00ZC01361 Injector Valve Assembly's Manufacturer

Injector Valve Assembly's Manufacturer: Shenzhen Shumatt Technology Co., Ltd

2.F00ZC01361 Injector Valve Assembly Technical Support

2.1.F00ZC01361 Injector Valve Assembly's Installation Precautions

- (1) Clean the injector valve assembly in an ultrasonic cleaner for 3-5 minutes before installation, so as to make the stains, dust, rust-proof oil oxides, paraffin base, naphthenic base, intermediate base, salt, lead naphthenate, zinc naphthenate, sodium petroleum sulfonate, barium petroleum sulfonate, calcium petroleum sulfonate, tallow diamine trioleate, rosinamine on the surface of the valve STRUCT assembly fall off.
- Use compressed air to clean the cleaning fluid attached to the surface of the valve assembly after (2) cleaning, and clean it up to the standard of use, as below 125
- When installing the valve stem, make sure that the valve stem and the bonnet must ensure that the (3) valve stem can move smoothly in it. as below and a state of the s



If the injector steel ball and the ball seat are not installed in accordance with the standard, it may cause serious damage to the injector valve assembly.

2.2.F00ZC01361 Injector Valve Assembly Replacement Conditions

(1) Valve Cap

Under the microscope, magnify 20 times to check that the oil inlet hole of the valve cap and the oil return hole of the bonnet are not worn, grooved, scratched, damaged, rusted or dented.



inject oil

The side inlet hole is blocked causing the injector to establish the pressure chamber and the injector to function normally

Mob/Whatsapp: +86 13410541523 Email : <u>ruby@shumatt.com</u> © 2022 Shenzhen Shumatt Technology Co., Ltd Tel: +8675523215133 Website : <u>www.shumatt.com</u>

Shenzhen Shumatt Technology Co., Ltd

Wear of the cap cavity can cause the injector to work properly when the injector is badly delayed.

(2) Valve Rod Microscope amplification 20 times, check the valve rod for wear, not smooth surface color, rust

The valve stem is worn out and	The valve stem surface is not smooth	The valve stem is rusty and
needs to be replaced	and colorless, and it needs to be	needs to be replaced
and the second and the second	replaced	The second se

🔺 The excessive clearance between the stem wear and the housing and between the cap causes an injector delay 150 1000 1000 1000 all l 100 1720 100

A The valve stem lag will cause the injector to start the solenoid to start, and the oil needle can not return quickly after the nozzle is opened

A Check the injector components before replacing the injector valve assembly according following the injector service manual to avoid further damage to the injector valve assembly.

2.3.F00ZC01361 Valve assembly Technical Support Obtaining Methods

(1) Valve Assembly Technical File, visit http://shumatt.com to get the technical file

(2) Injector Technical Videos

Facebook: Visit https://www.facebook.com/hison.li constantly follow can get more information. YouTube: https://www.youtube.com/channel/UCByvYBx7VjV mAfxh Hu-aw to get the technical videos, constantly follow can get more information.

Shumatt: Visit <u>http://shumatt.com</u> to get the technical videos.

(3) Valve Assembly Information Query Software

TruckBook Parts EPC APP, Android/Apple App Store download and install, visit http://shumatt.com to get the download and installation tutorial

(4) Search The valve assembly test data through TruckBook Parts EPC APP.

Nº Stra States . 3.F00ZC01361 Valve Assembly's Purchase and Delivery.

3.1.F00ZC01361 Valve Assembly Purchase Payment Terms

Payment Terms: T/T, PayPal, Alipay, WeChat

Please contact our salesmen for specific payment information.

3.2.F00ZC01361 Valve assembly's Main Sales Market.

Valve assembly main sales markets: Asia, Europe, North America, South America, Africa etc.

3.3.F00ZC01361 Valve assembly's Declaration Requirements

Shumatt can assist customers to provide the following documents for import customs clearance: contract, invoice, packing list, bill of lading, insurance policy, certificate of origin, etc.

3.4.F00ZC01361 Valve Assembly's Shipping Ways

Destination in China areas: SF Express, Debon Express, the corresponding logistics company can be provided according to customer requirements in special cases. Destinations out of China' s areas: DHL, UPS, FedEx, TNT air, ocean or other shipping methods required by customers.

ASPECT. 3.5.F00ZC01361 Valve Assembly's Lead Time

Lead time: Send out within 3 - 7 working days after receiving payment (Except for special products and special cases).

Shenzhen Shumatt Technology Co., Ltd MATT

3.6.F00ZC01361 Valve Assembly's Logistics Time for Destination Out of China's Areas

DHL Logistics Time:	15 15	6 6	di di	15	18 - L	5
Country or Region of Departure	Hong Kong, China	Other Countries or Regions of Asia	Australia and New Zealand	Europe	America	Other Countries
China's Mainland	7 Days	7 Days	8 Days	8 Days	8-12 Days	7-10 Days

UPS Logistics Time: Country or Region of Departure: China's Mainland

Country of Destination	Estimated Arrival Time	Country of Destination	Estimated Arrival Time	Country of Destination	Estimated Arrival Time
Japan	3 Days	UK	5-7 Days	Egypt	5-7 Days
Turkey	5-7 Days	Singapore	3 Days	Switzerland	5-7 Days
Bahrain	5-7 Days	Latvia	7-10 Days	New Zealand	7-10 Days
Sri Lanka	5-7 Days	Thailand	3 Days	Austria	5-7 Days
Romania	5-7 Days	Vietnam	3-5 Days	Estonia	5-7 Days
Malaysia	3-5 Days	Israel	5-7 Days	Mexico	7-10 Days
France	5-7 Days	America	5-7 Days	United Arab Emirates	5-7 Days
Italy	5-7 Days	Netherlands	5-7 Days	Bengal	7-10 Days
Lebanon	5-7 Days	Philippine	3-5 Days	Greece	7-10 Days
South Korea	3 Days	Spain	5-7 Days	Myanmar	5-7 Days
Canada	5-7 Days	Germany	5-7 Days	Saudi Arabia	7-10 Days
Portugal	5-7 Days	Australia	5-7 Days	South Africa	7-10 Days
Denmark	5-7 Days	Belgium	5-7 Days	Ukraine	7-10 Days
India	7-10 Days	Qatar	7-10 Days	Poland	5-7 Days
Indonesia	3-5 Days	Morocco	7-10 Days	Pakistan	7-10 Days
Kuwait	7-10 Days	Sr. Sr. S	(n. 311.	30., 30., 30.	St. 3

The logistics time is for reference only, subjects are according to the actual arrival. 99.98 \mathcal{C}^{AB}

3.7.F00ZC01361 Valve Assembly's Packing

Domestic express packaging: Usually wrapped in waterproof scotch tape, such as picture No.2. International express packaging : Wrapped with waterproof yellow tape After wrapping the black protective film, such as picture No. 3.

Pallet Shipping: Use fumigation free and recycling trays that meet export requirements, and use white wrapping protective film to wrap and bind with cable ties for the outside, such as picture No. 4, Also, the products can be packaged according to customers' requirements.

The packing tray is made of plastic and can be recycled.

A Transparent tape, yellow tape, black wrapping protective film, white wrapping protective film are non degradable materials, please dispose of them properly.

A Minors are prohibited from using transparent tape, yellow tape, black wrapping protective film, and white wrapping protective film to avoid personal injury. $cd^{2/2}$ 28 P

Mob/Whatsapp: +86 13410541523 Email : ruby@shumatt.com © 2022 Shenzhen Shumatt Technology Co., Ltd SPREEDSTRY


 $\varphi_{i}^{(k)}$

Shenzhen Shumatt Technology Co., Ltd SHUMMTT

18 C



Wrapped by Transparent tape black protective film



Pic No.1 Domestic express packaging:

Pic No.2 International express packaging: Wrapped with yellow tape after wrapping



Pic No.3

Pallet Shipping: Use pallet that meet export requirements, and use white wrapping protective film to wrap STUTO and bind with cable ties

4.F00ZC01361 Valve Assembly's Storage Standard States

(1) Choose a suitable storage place

The warehouse and cargo yard where the fuel injector is stored should be kept clean and dry, and away from the factory buildings that generate harmful gases and dust; do not mix with acid, alkali, salt and other substances; the storage place should have a good drainage system; the cargo yard should be flattened with gravel or furnace ash etc. to enhance the water permeability of the surface layer to keep the reservoir area dry. The second second

(2) Strict requirements of warehousing

Strict inspections should be carried out when the fuel injectors are put into storage, the surface cleaning work should be done well to remove water traces, oil stains, ash and other dirt, remove the rust and do antirust treatment in time. Packaged injectors must be protected from damage.

(3) Keep the warehouse dry and preventing moisture

The relative humidity is usually below 70% for the fuel injectors placed in the room, and the corrosion of the fuel injectors is significantly reduced.

Injectors must be stored in the warehouse, and they are forbidden to store in the same warehouse with STATES STATES commodities with high water content. all the di tar

(4) Stack Properly

After the injector is exposed to rain, the corrosion rate will increase significantly. The purpose of sealing is to isolate the injector from rainwater and humid air, so the warehouse window should be checked in time

Shenzhen Shumatt Technology Co., Ltd SHUMATT

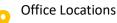
to avoid rainwater entering the warehouse

If the fuel injector package is damaged, it should be repaired or replaced; when the package is damp, the packaging material should be dried; if the original anti-corrosion and oil applied at the factory is found to be damaged or dried up, it should be cleaned and re-applied oil in time.

It is forbidden to leave the injector exposed in the air for a long time.

It is forbidden to store acid, alkali, salt and other substances together with the injector. The unpacked fuel injector must be rust-proof during secondary storage.

5. Company Information



Global **Exhibitions**

5.1. Company Introduction

Chinese Name: 深圳市舒马特科技有限公司

English Name: Shenzhen Shumatt Technology Co., Ltd

Mob Phone/WeChat: +86-13410541523

HK Telephone: +852-67653519

Telephone: +86-755-23215133

Email: ruby@shumatt.com

Website: www.shumatt.net

Shenzhen Office: 11-12, Floor 14, Building 13, Qinchengda Building, Exit A, Honglang North Subway Station, Bao'an District, Shenzhen, China's Mainland

Shenzhen Office: Room 428-430, Building B, Huafeng Zhigu Technology Industrial Park, Exit B, Fuyong Metro Station, Bao'an District, Shenzhen, China's Mainland

Hong Kong Office: Jianfa Street Industrial Zone, Tuen Mun, New Territories, Hong Kong, China.

After-sales Service Address: Please contact our salesmen to obtain and provide the corresponding product maintenance reasons (Reference: Injector Warranty Instructions)

5.2.	Sales-men's Contact	Information	Construction of Street of		8
No.	Name	WeChat/ WhatsApp	Email	Facebook	YouTube
1	Ruby	+86-13410541523	ruby@shumatt.com	Hison Li	Hison Li
2	lvy	+86-18025309821	sales@shumatt.com	Ivy Shumatt	Shumatt IVY
3,000	Rebecca	+86-18025349821	sales01@shumatt.com	Rebecca SHUMATT	SHUMATT Rebecca
4	Janny	+86-18028749821	sales02@shumatt.com	Janny shumatt	Janny Shumatt
5	Sam	+86-13316859821	Sales8@shumatt.com	Shumatt Sam	Sam Shumatt
6 - 1	- Natalie -	+86- 18938945856	sales15@shumatt.com	Shumatt Natalie	Lin Natalie

7	Ada	+86-1342286353	sales5@shumatt.com	Shumatt Ada	Ada Shumatt
8	Hison Li	+86-18318811871	web@shumatt.com	Hison Li	Hison Li
9	Mecca	+86-18938948618	sales11@shumatt.com	Shumatt Mecca	Shumatt Mecca
10	Eric	+86 18319033618	sales3@shumatt.com	Store Street	- All St
11	Wayne (Joaquín en español)	+86-13316959821	wayne@shumatt.com	shumattwayne	Wayne Shumat
12	Sylvia	+86 18312499884	sales6@shumatt.com		0

PS: Shumatt's sales-men's emails are all end with @shumatt.com

 $\mathcal{G}^{\mathbb{Z}}$

 $S^{2,2}$

 $\mathcal{G}^{(i)}$

6. Copyright Statement

SPREEDEN The copyright of any contents "F00ZC01361 Valve assembly Technical File" (including but not limited to parameters, data, text, charts, images, sounds or videos, etc.) provided in "FO0ZC01361 Valve assembly Technical File" belong to Shenzhen Shumatt Technology Co., Ltd. Without the prior written permission of Shenzhen Shumatt Technology Co., Ltd., you are not allowed to modify any contents in "FO0ZC01361 Valve assembly Technical File" in any way. At the same time, any conditions to spread, re-post, display the contents of "FOOZCO1361 Valve assembly Technical File" should indicate that the cited article is from Shenzhen Shumatt Technology Co., Ltd., Any actions failure to follow above conditions to use "FO0ZC01361 Valve assembly Technical File" will violate the "Copyright Law of the People's Republic of China" and other laws and regulations and the provisions of relevant international conventions.

 $\mathfrak{S}^{\mathbb{N}}$ $\phi^{(i)}$ $\phi^{(i)}$ Ş. $\otimes^{\mathbb{N}}$

Mob/Whatsapp: +86 13410541523 Email: ruby@shumatt.com © 2022 Shenzhen Shumatt Technology Co., Ltd